GUIDE TO PARKING IN TOKYO

HOW TO USE THE SINGLE-SPACE **PARKING METER** HOW TO USE THE PAY AND DISPLAY TICKET MACHINE





街とともに。人とともに。 FOR MORE COMMUNICATION



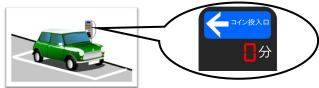
TOKYO METROPOLITAN POLICE DEPARTMENT **PARKING CONTROL DIVISION TRAFFIC BUREAU**

03-3581-4321 (pilot number)

SINGLE-SPACE **PARKING METER**

1. PARK CORRECTLY IN THE LINED PARKING SPACE.

- *Before parking, be sure to check the indicator shows "O MINUTE "
- *You can't park a big vehicle over two spaces.



2. BEFORE INSERTING COINS, CHECK WHETHER THE SENSOR HAS STARTED **DETECTING THE PRESENCE OF YOUR** VEHICLE.

*Pay for parking in advance. You can't pay it later. * The meter accepts 100 ven coins only.





3. OBSERVE THE TIME LIMIT.

*You can't keep parking over the time limit. *Parking over the time limit may result in ILLEGAL PARKING.



PAY AND DISPLAY TICKET MACHINE

1. PARK CORRECTLY IN THE LINED PARKING SPACE.

*You can't park a big vehicle over two spaces.

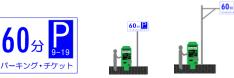


SAMPLE

2. PAY FOR PARKING AND RECEIVE A TICKET AT THE PAY AND DISPLAY TICKET MACHINE ON THE SIDEWALK.

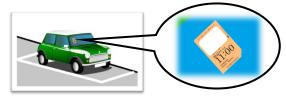
*Pay for parking in advance. You can't pay it later.

- * The ticket partly includes a voucher for your payment.
- * The machine can accept a 1,000 yen bill or a 500 yen coin or 100 ven coins.



A ticket machine is located down below this signboard.

- **3. PLACE THE TICKET INSIDE YOUR** VEHICLE ON THE WINDSHIELD SO THAT THE DETAILS CAN BE CHECKED BY **PARKING ATTENDANTS.**
 - *If you fail to display a valid ticket on the vehicle, you may be subject to receiving a violation ticket for **ILLEGAL PARKING**



- 4. OBSERVE THE TIME LIMIT.
 - *You can't keep parking over the time limit. *Parking over the time limit may result in ILLEGAL PARKING